KERALA PUBLIC SCHOOLS ACADEMIC YEAR 2021-22 HOME ASSIGNMENT

CLASS: UKG


DATE: 16.11.2021 to 4.12.2021

RETALA PUBLIC SCHOOLS

SUBJECT	ASSIGNMENT
ENGLISH	 Instructions to be followed: Work to be done in the English workbook and English notebook. Write the date on every page. Kindly ensure that your child follows the correct formation of the digits.
	NOTE - Parents please make the child sit right in front of you, so that each instruction given can be followed, to avoid untidy and shabby work. The child is expected to write by himself/herself. Parents can supervise the work and give necessary instructions.







Book name: FUN WITH

LETTERS

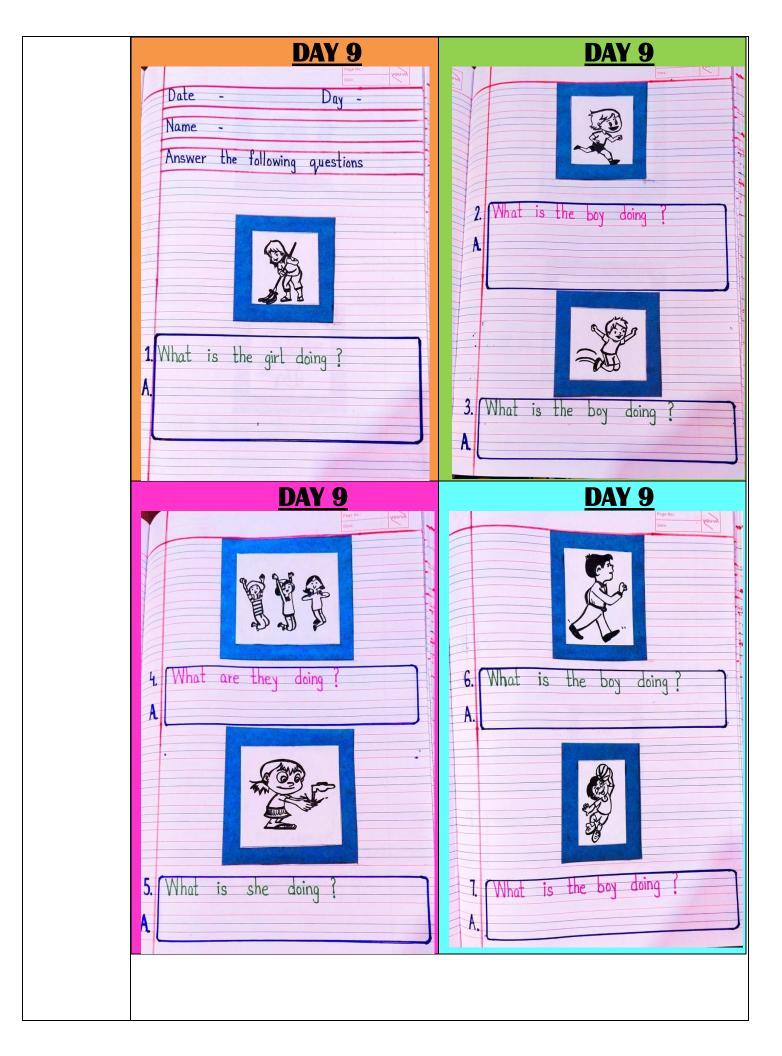
Pg no. 18

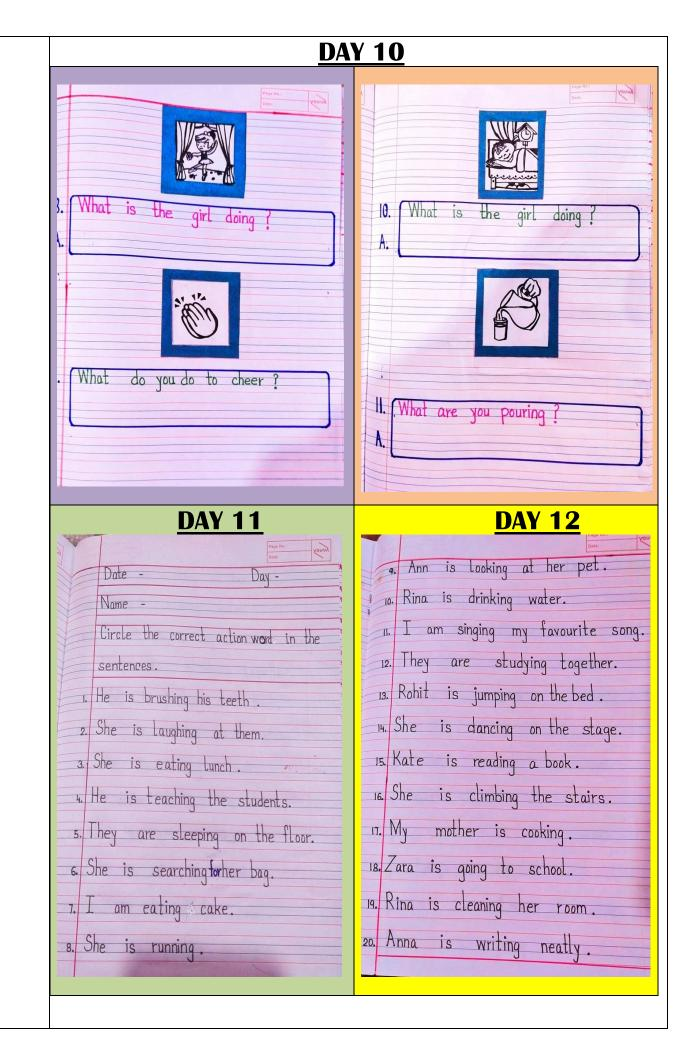
DAY 6/ DAY 7/ DAY 8

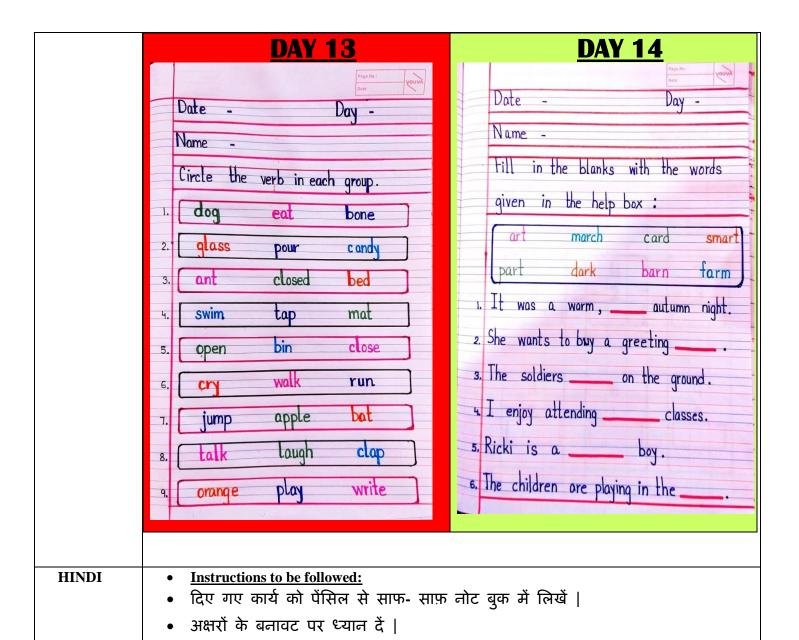
Book name:

MY GRAMMAR BOOK

Pg Nos. 35,36,37 & 38



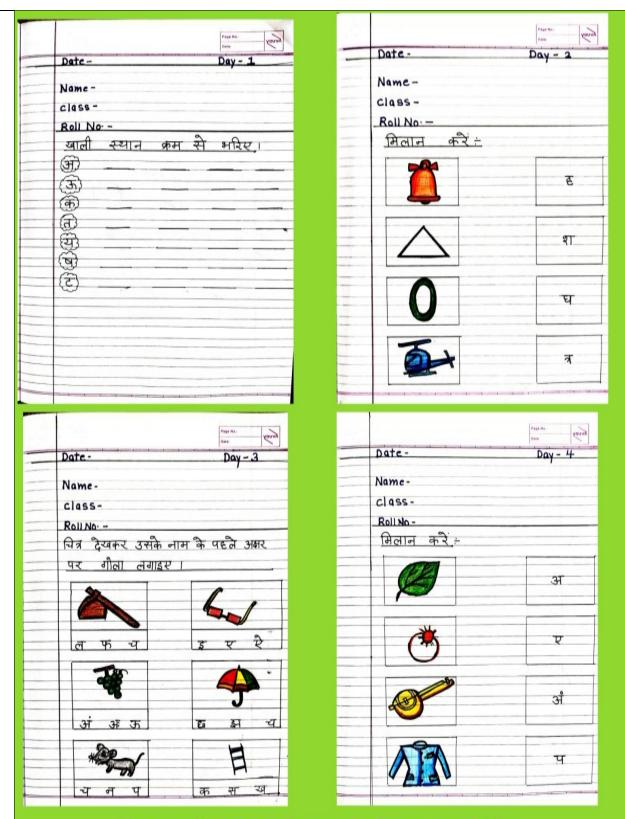




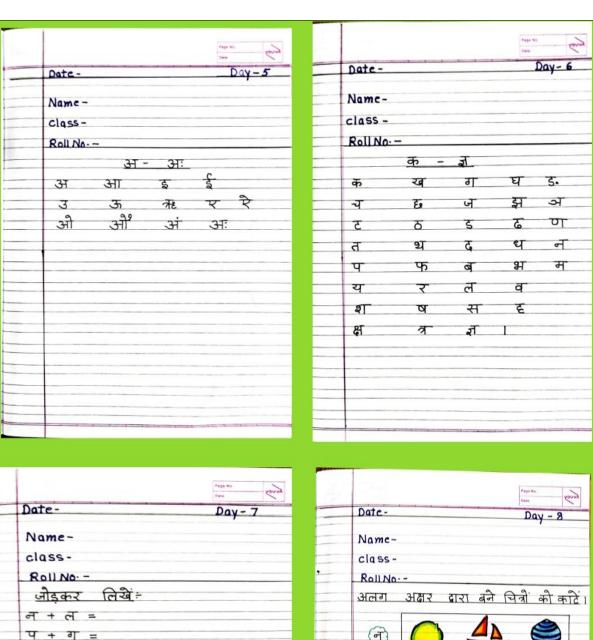
अक्षरों का अभ्यास करें ।

एक पेज में एक ही अक्षर का अभ्यास करें |

• हर पेज में दिनांक लिखें |




Day1Textbookfun with Hindi pgnos .85,86 Day 2Text book fun with Hindi pgno87




व + क = ख + त = र + स =

ठ + ग = फ + न =

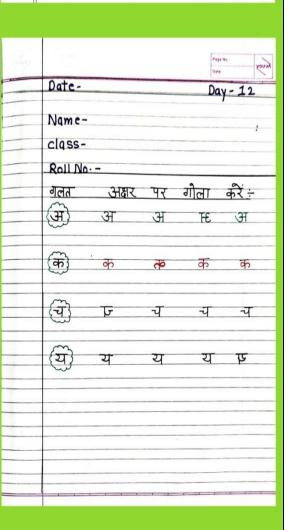


Day 5_TextbookTwinkling starspgno.21 Day6_Textbook Twinkling stars pgno.21



Name - class - Roll No: - पहले का अहार लिखी ग म ई ऊ आ ढ ढ व	Name - class - Roll No: - Чहले का अहार लिखी ग - म - ई - ऊ - आ - ह		Page No.
class - Roll No: - पहले का अहार लिखी ग म ई ऊ आ द्व द	class - Roll No: - पहले का अहार लिखी ग _ म _ ई _	Date-	Day- 2
Roll No:- <u>पहले</u> का अहार लिखी:- _ ग _ म _ ई ऊ आ _ ह _ ढ _ व	Roll No:- <u>पहले</u> का अहार लिखी:- _ ग _ म _ ई ऊ आ _ ह _ ढ _ व	Name -	
पहले का अहार लिखी :, ग म ई ऊ आ ह ढ व	पहले का अहार लिखी -, ग म ई ऊ आ ह ढ व	class-	
ग म र्ड अ ख ढ व	ग म र्ड अ ह्य ह्य ह	Roll No	
म ई ऊ आ ह ढ ढ	म ई ऊ आ ह ढ ढ	पहले का अ	बार लिखी-,
ई ऊ अ। ह ढ व	ई ऊ आ ह ढ व	ग	
ऊ ध ढ ढ	ऊ ध ढ ढ	म	
रा ढ ढ	रा ढ ढ	ई	
& & a	& & a	3 5	
a	a	आ	
a	a	E	
		&	
8	q	a	
		8	

Date-	
-D41-E	Day -
Name-	
class-	
Roll No	
समान अक्षरीं की	मिलार :
H	क्ष
औ	स
3	49
ζ.	অ _
₹-	अ
স	औ
দ	3
स	3
क्ष	र



G.A INSTRUCTIONS:-

- Please help your child to learn the following topics orally.
 - Kindly ensure that your child answers in full sentences.

OUTDOOR GAMES










- Q.1 Which is our national sport?
- Ans. Hockey is our national sport.
- Q.2 What are outdoor games?
- Ans. Games which are played outside the house are called outdoor games.
- Q.3 Name any four outdoor games?
- Ans. _____ are outdoor games.
- Q.4 What outdoor games do you like to play?
- Ans. I like to play ______.

TOYS



- Q.1 Which is your favourite toy?
- Ans. My favourite toy is ______.
- Q.2 Which game do we play with a bat and a ball?
- Ans. We play cricket with a bat and a ball.

FESTIVALS



- Q.1 What is Diwali?
- Ans. Diwali is the festival of lights.
- Q.2 What is Christmas?
- Ans. Christmas is the birthday of Jesus Christ.
- Q.3 Which festival is celebrated by the Muslims?
- Ans. Id is celebrated by the Muslims.
- Q.4 What is Holi?
- Ans. Holi is the festival of colours.

PLACES OF WORSHIP



Q.1 Where does a Hindu worship?

Ans. A Hindu worships in a Temple.

Q.2 Where does a Muslim worship?

Ans. A Muslim worships in a Mosque.

Q.3 Where does a Sikh worship?

Ans. A Sikh worships in a Gurudwara.



Q.4 Where does a Christian worship?

Ans. A Christian worships in a Church.

Q.5 Where does a Parsee worship?

Ans. A Parsee worships in a Fire Temple (Agiary).

Q.6 Where does a Jain worship?

Ans. A Jain worships in a Jain Temple (Derasar).

ACTIVITY -

Paint a home made diya with fabric paint and decorate it with decorative items.

Items required:

- * Home made diya
- * Paint
- * Decorative items (ribbon , glitters , sparkles)





Instructions to be followed:

- Work to be done in the Maths workbook and Maths notebook.
- Write the date on every page.
- Kindly ensure that your child follows the correct formation of the digits.

NOTE - Parents please make the child sit right in front of you, so that each instruction given can be followed, to avoid untidy and shabby work.

The child is expected to write by himself/herself.

Parents can supervise the work and give necessary instructions.

DAY 1

1	Corn.	(2)	- U		
Date :			Day:-		
Name		Roll No.:-			
Use	the correct	symbol (<	> sign):-		
27	30	85 L	1 90		
72	68	23] 19		
32	30	46	50		
11	66	55 L	89		
77 [80	25	41		
61	70	65	82		

DAY 2



DAY 3

Date :-		Day:-	
Name :-		Roll No :-	
Count	and o	ldd :-	
43	7 5	6 4	8 6
51	33	73	4 6
6.5	3 7	25	2 1

DAY 4

Date				Day:		
Name:-				Roll No.:-		
	nge the		nbers f	rom the	grea	
40	37	62	39	43	20	
61	38	60	40	45	25	
36	59	41	35	78	19	
70	81	66	26	9	17	
_		29	31	47	50	

Textbook Page no. 110

DAY 6


Textbook Page no. 111

DAY 7

Textbook Page no. 115

DAY 8

Textbook Page no. 116



DAY 9




DAY 9




DAY 10







DAY 13



DAY 12



DAY 15



DAY 14

