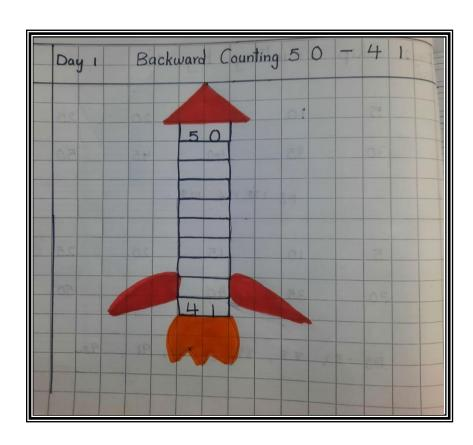
KERALA PUBLIC SCHOOL ACADEMIC YEAR (2020-21) HOME ASSIGNMENT

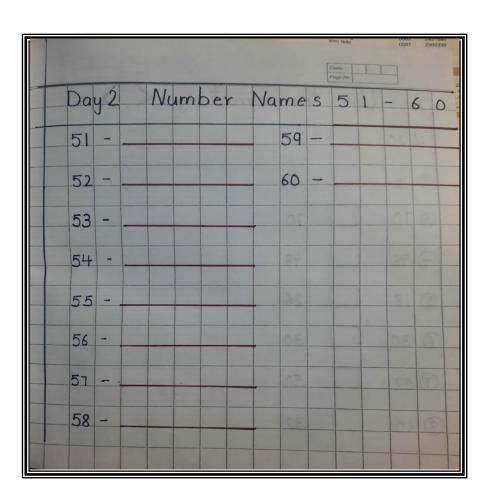



CLASS: UKG DATE: 20.01.21

DATE: 20.01.21							
SUBJECT	ASSIGNMENT						
MATHS	Instructions to be followed:						
	 Children have to say the number names from 51-60 orally. Children should be able to write and recognize number names 51-60. Always remember to leave a line while writing the numerals. According to the weather the child has to draw sunny, cloudy or rainy on top of the date towards the left margin as shown in the picture sent. Begin with the date on the left margin as written in the picture sent. Write the C.W. or H.W. below the date written. The child has to write in the correct formation as shown in the notebook work. Note: The parent has to make the child do the work in front of them following each instruction very seriously or else the work will be dirty and will not be as expected. Please let the child complete the work on their own. Parents are requested to supervise their work and help in explaining whatever required but please don't write for them. Page numbers: 98, 99, 100, 101, 102, 107, 108, 110, 111, 129 (to be done in the Maths text book.) 						




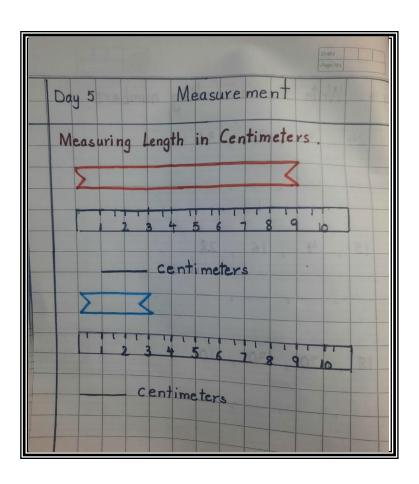





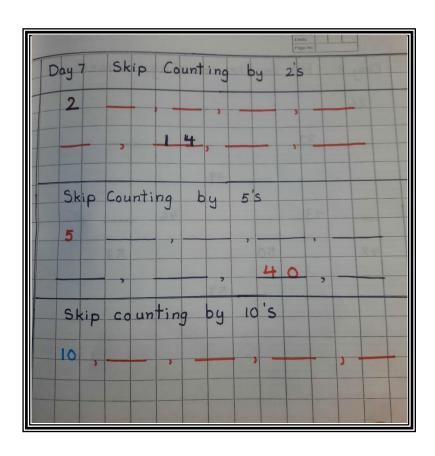


DAY 4












DAY 8







KERALA PUBLIC SCHOOLS ACADEMIC YEAR 2020-21 HOME ASSIGNMENT



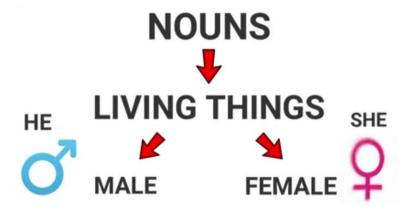
Class: U.K.G

SUBJECT	ASSIGNMENT
G.A.	INSTRUCTIONS:-
	 Please help your child to learn the following topics orally.
	• Kindly ensure that your child answers in full sentences.



Gender can be termed as the division of living beings in the category of **MALE** and **FEMALE**.

Animals are also living beings like us, so they too have a GENDER.









BULL

FEMININE



COW

MASCULINE



FEMININE



GIRL

MASCULINE



KING

FEMININE



QUEEN

MASCULINE



FEMININE



GRANDMOTHER

MASCULINE



FEMININE







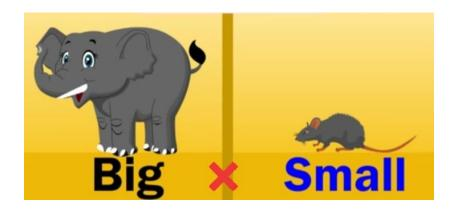








Opposites







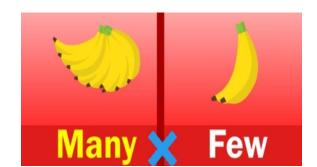








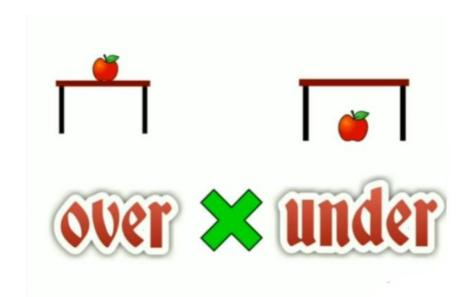
















The above activity is to be done in the SCRAPBOOK under the guidance of the Parents.

Materials Required:-

- Chart paper (any colour)
- •Origami Paper
- Sketch pen
- Fevicol

Scissors

- ✓ Cut out the Chart paper in the shape of a fish.
- ✓ Using Origami paper cut small circles and fold them once.
- ✓ On the top portion write down the MASCULINE Gender and in the inner portion write down the FEMININE Gender.
- ✓ Stick the lower portion of the circle on the body of the fish.

The above picture is for your reference.

ENGLISH

Instructions to be followed:

- Work to be done in the English note book.
- Kindly read the chapter with correct pronunciation and proper voice modulation as done by the teacher in the online class.
- Read the chapter 5 times every day.
- Please ensure that your child says and write.
- Your child has to know the sound of the each letter. Jolly Phonics- the sounds of the letters should be thorough. We hope you have downloaded the app in your phone and the child is listening to it frequently. The child should orally be able to tell the initial letter based on the sound made. Do lot of oral drilling on this.
- According to the weather the child has to draw sunny, cloudy or rainy on top of the date towards the left margin as shown in the picture sent.
- Begin with the date on the left margin as written in the picture sent.
- Write the C.W. or H.W. below the date written.
- The child has to write exactly the way it is written in the work shown in the picture sent, in correct formation.
- As we all know drawing needs a lot of practice hence the parents are requested to help their child to learn to draw pictures.

Note: The parent has to make the child do the work in front of them following each instruction very seriously or else the work will be dirty and will not be as expected. Please let the child complete the work on their own. Parents are requested to supervise their work and help in explaining whatever required but please don't write for them.

DAY 1	NOTEBOOK WORK:
	MY PET RABBIT
	Word Bank
	1.rabbit
	2.black
	3.white
	4.Jumpy
	5.short
	6.carrots
	7.vegetables
	8.grass
	9.basket
	10.water

Day 2

- 1. Fill in the blanks:
 - a. Sara has a pet rabbit. (cat/rabbit)
 - b. The rabbit has a short white tail.(long /short)
 - c. The rabbit is black and white. (brown/white)
 - d. The rabbit has <u>four</u> legs. (three /four)
 - e. The rabbit has <u>soft</u> fur.(soft/hard)

2. True / False:

- a. Sara has a pet parrot False
- b. Jumpy has a long tail False
- c. Jumpy does not like carrots -False
- d. Sara loves her rabbit True
- e. Jumpy likes to run True
- 3. Make sentences:
 - a. grass The grass in the park is green and beautiful.
 - b. run Jumpy likes to run.
 - c. drink I like to drink milk everyday.
- 4. Opposites
 - a. soft x hard
 b. long x short
 c. black x white
 d. love x hate
 e. run x walk
 f. like x dislike

Day 3	5. Answer in a sentence :
	a. Who has a pet rabbit?- Sara has a pet rabbit.
	b. What is the name of the rabbit?The name of the rabbit is Jumpy.
	c. What does the rabbit eat ?The rabbit eats grass.
	d. What does Jumpy like?- Jumpy likes to run.
	e. What is the colour of the tail of the rabbit?- The colour of the tail of the rabbit is white.
	f. What does the rabbit drink?The rabbit drinks water.
Day 4	g. Who feeds Jumpy? - Sara feeds Jumpy.
	6. Can you write three sentences about Jumpy:
	2


KERALA PUBLIC SCHOOL ACADEMIC YEAR (2020-21) HOME ASSIGNMENT




STD:UKG


SUBJECT: ASSIGNMENT


SUBJECT: ASSIGNMENT					
<u>HINDI</u>	• Instructions to be followed:				
	 दिए गए कार्य को पेंसिल से साफ – साफ़ नोट बुक में लिखें । अक्षरों के बनावट पर ध्यान दें । 				
	• अक्षरा क बनावट पर ध्यान द				
	 अक्षरों का अभ्यास करें । 				

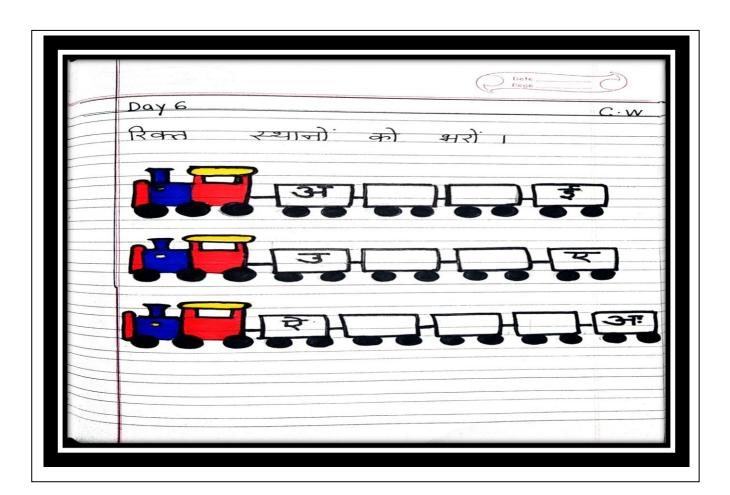


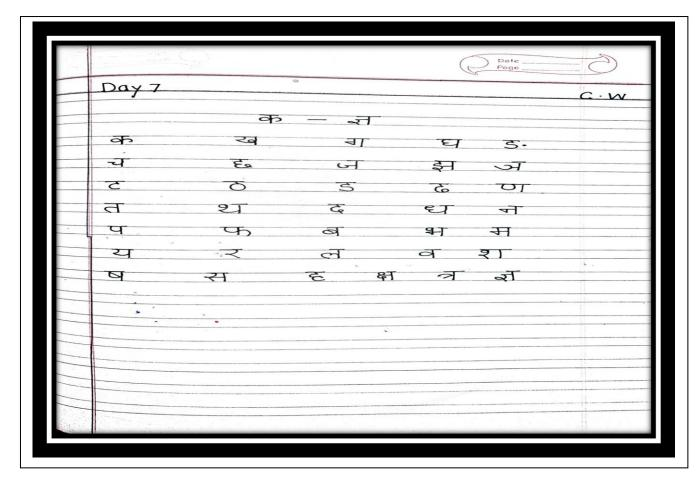







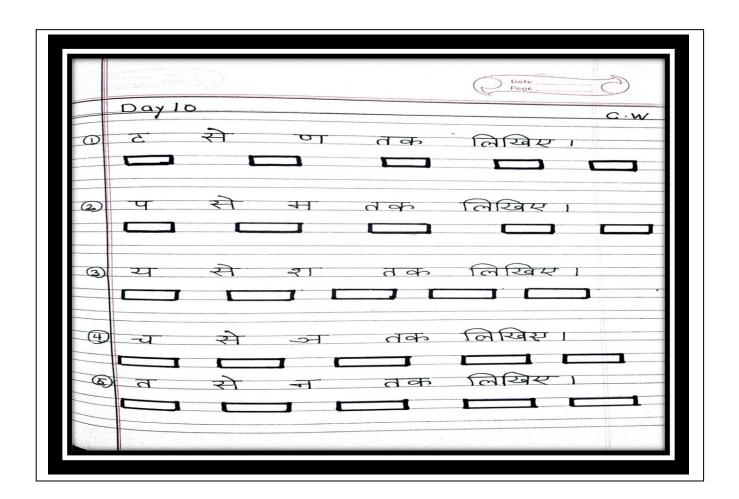












BOOK WORK DETAIL-PAGE NO. 111-120

Dr.Rachana Nair

Director Academics