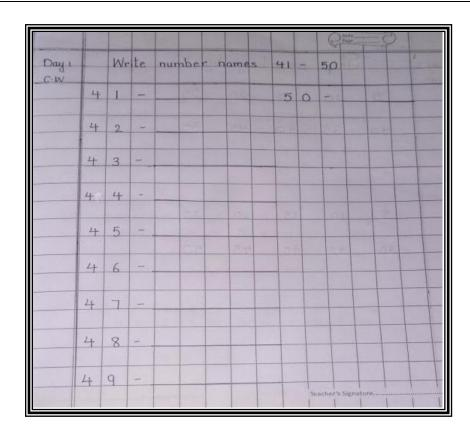
KERALA PUBLIC SCHOOL ACADEMIC YEAR (2020-21) HOME ASSIGNMENT



CLASS: UKG


DATE:17.11.2020 to 02.12.2020 SUBJECT ASSIGNMENT	
MATHS	Instructions to be followed:
	• Children have to say the number names from 41-50 orally.
	• Children should be able to write and recognize number names $41 - 50$.
	• Always remember to leave a line while writing the numerals.
	• According to the weather the child has to draw sunny, cloudy
	rainy on top of the date towards the left margin as shown in the picture sent.
	• Begin with the date on the left margin as written in the picture sent.
	• Write the C.W. or H.W. below the date written.
	• The child has to write in the correct formation as shown in the noteboo work.
	Note: The parent has to make the child do the work in front of them following each instruction very seriously or else the work will be dirty and will not be expected. Please let the child complete the work on their own. Parents at requested to supervise their work and help in explaining whatever required by please don't write for them.
	Page numbers: 126, 127, 129, 131, 132, 133, 135, 136(to be done in the Maths textbook.)


DAY 1







DAY 3

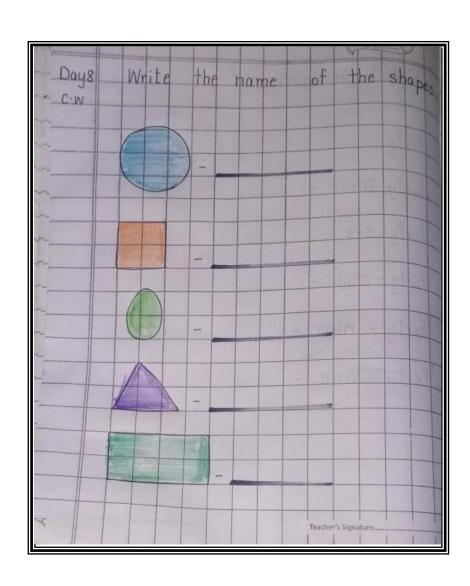












KERALA PUBLIC SCHOOLS ACADEMIC YEAR 2020-21 HOME ASSIGNMENT

DATE: 15.11.2020 to 30.11.2020

CLASS: UKG



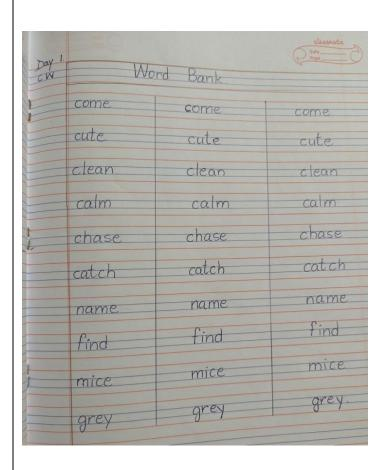
SUBJECT	ASSIGNMENT
ENGLISH	 Instructions to be followed: Work to be done in the English note book. Kindly read the chapter with correct pronunciation and proper voice modulation as done by the teacher in the online class. Read the chapter 5 times every day. Please ensure that your child says and write. Your child has to know the sound of the each letter. Jolly Phonics- the sounds of the letters should be thorough. We hope you have downloaded the app in your phone and the child is listening to it frequently. The child should orally be able to tell the initial letter based on the sound made. Do lot of oral drilling on this. According to the weather the child has to draw sunny, cloudy or rainy on top of the date towards the left margin as shown in the picture sent. Begin with the date on the left margin as written in the picture sent. Write the C.W. or H.W. below the date written. The child has to write exactly the way it is written in the work shown in the picture sent, in correct formation. As we all know drawing needs a lot of practice hence the parents are requested to help their child to learn to draw pictures.
	Note: The parent has to make the child do the work in front of them following each instruction very seriously or else the work will be dirty and will not be as expected. Please let the child complete the work on their own. Parents are requested to supervise their work and help in explaining whatever required but please don't write for them.

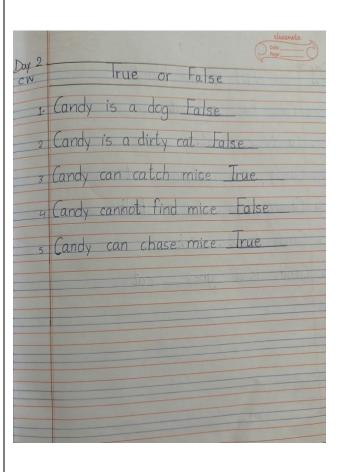
NOTEBOOK WORK:

DAY 1

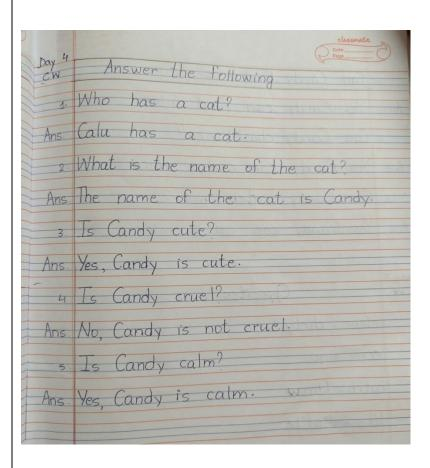
LESSON 7

CALU HAS A CAT

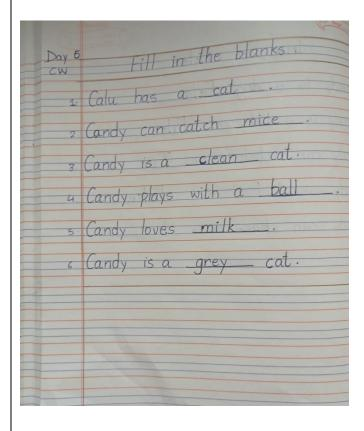


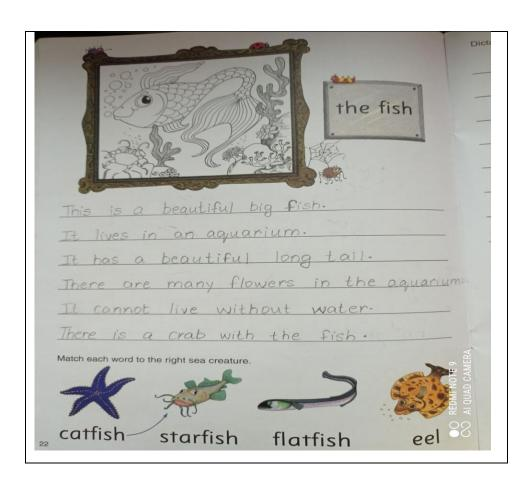


	today is cute.
Day 3	Opposites
	cleanx dirty.
	come x go.
	catch x throw
	like x dislike



100	Carl.
Day 5	Can Candy find mice?
6	Yes, Candy can find mice.
Ans.	Can Candy chase mice?
7.	Can Candy Chase mice
Ans	Yes, Cardy can chase mice.
	Can Candy catch mice?
Ans	Yes, Candy can catch mice.
	न्योग मं कारण स्थ





USE OF HE / SHE

- 1. She / He is drinking juice.
- 2. He / She is going to school.
- 3. He / She owns a toy store.
- 4. He / She is a chef.
- 5. She / He has some books.
- 6. He / She has a flower.
- 7. He / She likes candy.
- 8. He / She has a red car.
- 9. He / She is playing.
- 10.He / She is speaking.





















USE OF HIS / HER



1 .He is my father.
This is car.
2. She is my mother.
This is bag.
3. She is my aunt.
This is chair.
4. He is my brother.
This is pencil.
5. She is my sister.
This isbook.
6. He is Mr. Das.
This is dog
7. He is my uncle.
This is house.

8. She is a queen.
This is crown.
9. He is my grandfather.
This is stick.
10. He is a driver.
This is bus.

KERALA PUBLIC SCHOOL







HOME ASSIGNMENT


STD:UKG

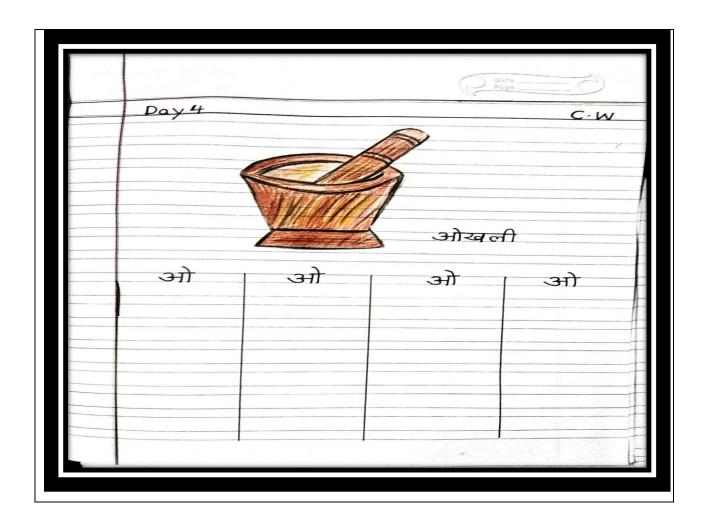
SUBJECT: ASSIGNMENT

<u>HINDI</u>	Instructions to be followed:
	• दिए गए कार्य को पेंसिल से साफ – साफ़ नोट बुक में लिखें ।
	• अक्षरों के बनावट पर ध्यान दें ।
	• अक्षरों का अभ्यास करें ।
	 एक पेज में एक ही अक्षर का अभ्यास करें ।

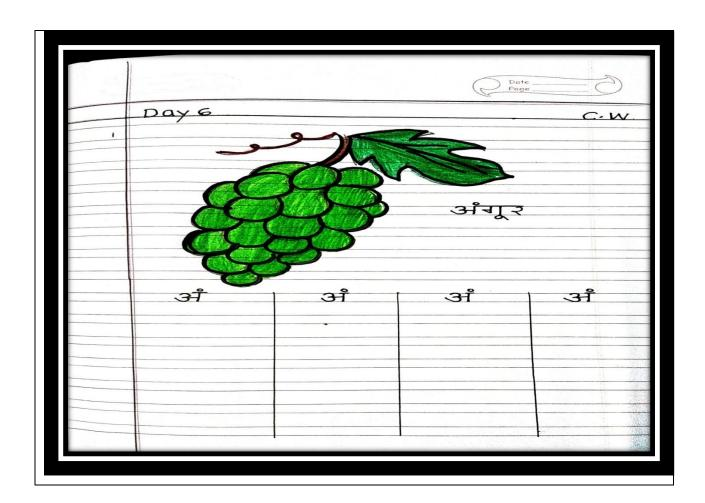
























HINDI BOOK WORK DETAI

Page No . :- 65 – 93

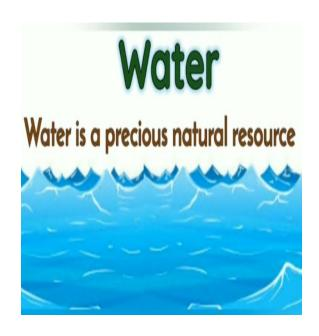
- साफ साफ लिखें ।
- अक्षरों को बोल बोल कर लिखें।

KERALA PUBLIC SCHOOLS ACADEMIC YEAR 2020-21 HOME ASSIGNMENT



Class: U.K.G

SUBJECT	ASSIGNMENT
G.A.	INSTRUCTIONS:-
	 Please help your child to learn the following topics orally.
	• Kindly ensure that your child answers in full sentences.





We need water to live. So do animals and plants. We need water for a lot of purposes.

Let us see what we need water for? And where does the water come from?

SOURCES OF WATER



Q.1) Where do we get water from?

Ans:- We get water from rain, sea, lake, river, well and the dam.

Q.2) Why don't we drink sea-water?

Ans:- We do not drink sea-water because it is salty.

Uses of Water

Q.1) What are the various uses of water?

Ans:- Water is used for drinking, cleaning, cooking,

bathing, washing clothes and dishes, watering plants, farming and putting out fire.

























Brushing Teeth



Q.2) Who needs water to live?

Ans:- All living beings need water to live.





• Paste the pictures of different ways in which Water can be used.

Dr.Rachana Nair

Director Academics